

AUSLOCK TO GOOGLE HOME USER MANUAL



- 1. You should add lock to the AUSLOCK APP;
- 2. You should connect the Gateway;
- 3. You should connect the Alexa to your phone.

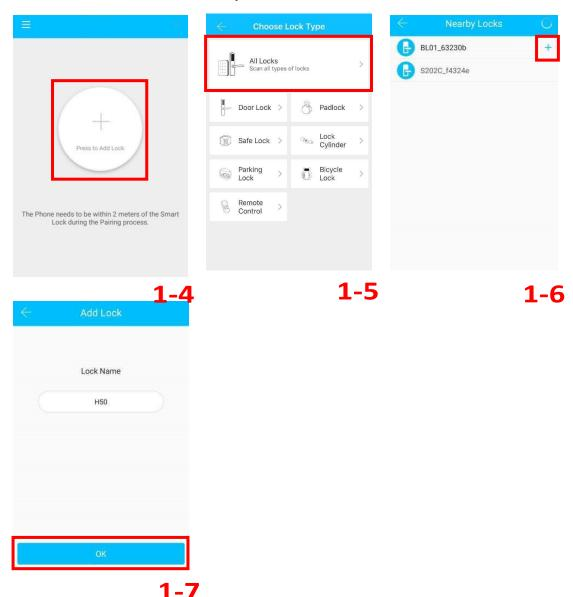
Important- you may need to download TTlock APP to set the google home passcode.

www.auslock.net

1. Download TT lock/Auslock APP

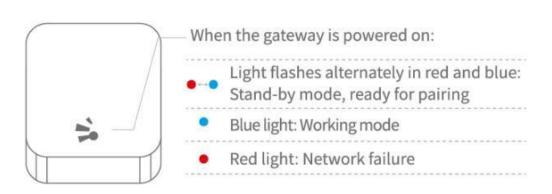
The software (iOS version) can be downloaded from the app store, and the Android version can be downloaded from the application store of Google play.

2. Add the lock to TT lock/Auslock APP

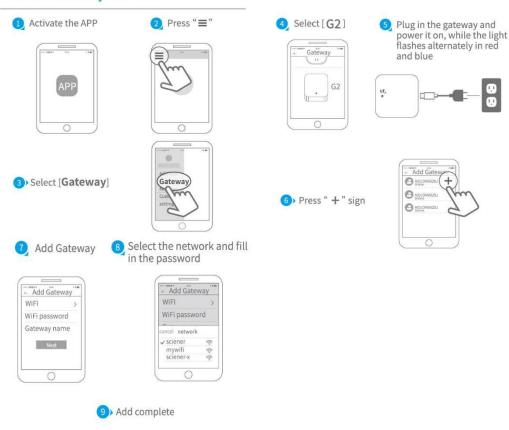


3. Pair Your G2 Gateway

Light Status



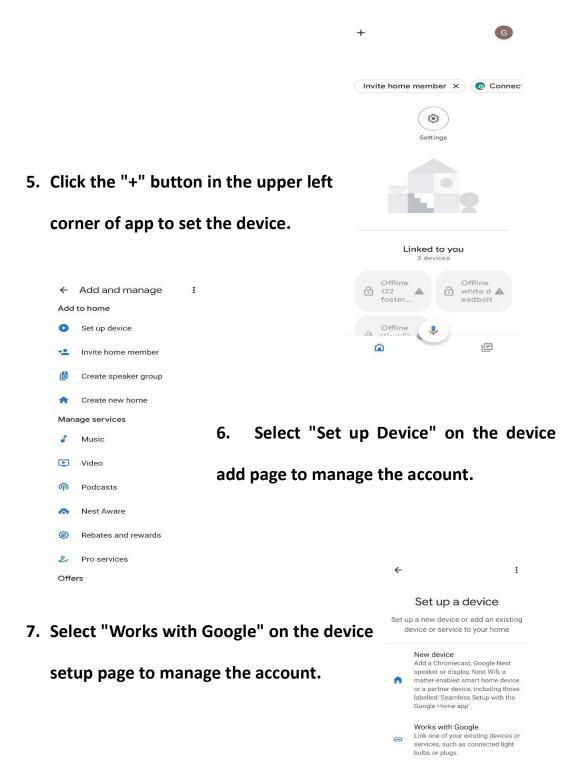
Pair the Gateway with APP



▲ Notice: If times out, please power off and try it again.

4. Download/Open Google Home App Google Home







8. Search "ScienerSmart" and enter

Auslock/TT lock account on the

authorization page.

 Set Google Home security code in TT lock/Auslock APP. When using Google Home to unlock, you will be asked to enter this security code.

Important- you may need to download TT lock APP to set the google home passcode.

